


AF 400

Minimum non-productive times. Maximum production.

Professional division of work tasks: The division of semi-finish machining and finish machining in the highly specialized machines AT 200 respective AF 400 allows the parallel machining of components. The fixtures can be optimized for the different requirements of semi-finish and finish machining, thus enabling a drastic increase of productivity and precision. In addition, this separation of machining operations provides for a simpler and clearer process sequences.





To be un



compromising

means to create a customer-oriented concept leaving the limits of existing technologies behind. As a result, this uncompromising attitude is the foundation of a new, highly specialized and modular generation of con rod machines.

High production volume. Consequent flexibility. Individual scalability. Low change-over times. Highest precision.





AX 400

The AX 400 for rough machining of con rods.

- Productive as a special purpose machine, flexible as a machining center.
- Machining of up to 4 con rods simultaneously
- Extremely short chip-to-chip time thanks to main time-parallel tool change
- Main time-parallel loading and unloading of components
- Loading robot integrated in machine control, thereby simple operation without any robot knowledge
- Ergonomic loading station for quick and fool-proof tool change, no access into working area required
- Flexible due to integrated tool magazine
- Quick change-over possibility: fixture change by robot, tool change by loading station

ROUGH MACHINING

- Rough bore crank and pin end
- Machining of bolt seat, bolt holes and thread
- Finish machining pin end for bush insertion

ROTARY INDEX TABLE ASSEMBLY MACHINE

The rotary index table assembly machine for fracture splitting and assembly of con rods.

- Cycle times < 9 seconds, even with single-track concept
- Use of latest laser technology
- Worldwide first machine for fracture splitting of con rods made of highly ductile materials: use of cooling by nitrogen
- Highly efficient nut runner technology
- Position-oriented bush assembly
- Integration of further operations such as measuring, calibrating and outbreak control
- Recording and evaluation of all important parameters
- High operator convenience

FRACTURE SPLITTING AND ASSEMBLY

- Laser scribing
- Fracture splitting
- Torquing

ALFING

• Bush insertion



AT 200

The AT 200 for semi-finish machining of con rods.

- Up to 4 fixtures can be mounted simultaneously for short change-over times
- Up to 2 turret heads with each 4, 6 or 8 tools
- Extremely short chip-to-chip time
- No chip problems at the tool interface thanks to the use of the tool turret
- High thermal stability
- High operator convenience
- Very good accessibility for maintenance and tool change
- Low space requirement in floor space and height
- Very versatile: as variant with Y-stroke 630 mm a highly productive and process-safe alternative compared to a machining center

SEMI-FINISH MACHINING

- Semi-finish bore crank end
- Tee-pee machining
- Drill oil hole
- Mill lock notch
- Face milling



AF 400

The AF 400 machine for finish machining of con rods.

- Highest precision due to optimized servo axis arrangement
- No protruding masses thanks to compact axis arrangement
- Oval and trumpet form bores with freely
 programmable geometry
- Simple, scalable production increase
- Hydrostatic spindles with highest precision, stiffness and damping
- Optional with more cost-efficient spindles
 with roller bearings
- Up to 4 fixtures can be mounted simultaneously for short change-over times
- Directly driven, NC-programmable main spindles
- High thermal stability
- High ease of operation
- Very good accessibility for maintenance and tool change
- Low space requirement in floor space and height

FINISH MACHINING

- Fine bore crank and pin end
- NC-controlled form and oval boring
- Roller burnish pin end





AF 400


Schematic representation of the machine and its basic components.

CLAMPING FIXTURE

The clamping fixture swiveling around the A-axis linearly moves in Y-direction.


FINE BORING SPINDLES


Excellent quality thanks to very precise, directly driven fine boring spindles.



2

1





UNCOMPRO-MISINGLY SPECIALIZED

The AT 200 and the AF 400 con rod machines are specialized in semi-finish and finish machining whereby every machine is optimally designed for the corresponding requirements. Highly precise sub-assemblies are only used where required. The division of work tasks to two machines provides for easier and clearer process sequences.

CLAMPING FIXTURE

PARALLEL MACHINING

In a machine concept combining finish and semi-finish machining, the corresponding work steps can not be realized simultaneously at different stations.

Therefore the ALFING solution allocates the machining process to two smaller, highly specialized machines with an overall higher productivity and precision.

SPINDLE EFFICIENCY

The stand alone semi-finish machining increases the efficiency of the fine boring spindles. As these are exclusively used for finish machining, highest precision is only used where it is required.

SUPERIOR MACHINE CONCEPT

The AF 400 is the product of intelligent and user-friendly development specifications. Among others, this means a particularly uncomplicated tool change due to improved accessibility, high flexibility in use and a scalability tailored to meet the market needs. In addition, the compact design allows for a flexible positioning in the floor layout, thus reducing the required production floor space.



TURRET BORING HEAD

CLAMPING FIXTURE

UNCOMPRO-MISINGLY FLEXIBLE

The clamping fixture swivels around the A-axis and can be moved linearly in Y-direction. It can be quickly changed over and allows a clamping sequence freely programmable in the NC program. Due to the high flexibility it offers the possibility to quickly, easily and cost-efficiently produce different component types on the machine. Thanks to the clamping tombstone concept, up to 4 different component types can be machined without any change-over. The clamping fixture swiveling around the A-axis linearly moves in Y-direction.

HYDRAULIC ROTARY DISTRIBUTOR

The rotary distributor provides 11 possible connection points:

1 x lubrication 5 x clamping / unclamping (fixture 1) 5 x clamping / unclamping (fixture 2)

PART SEATED CONTROL


The part seated control is realized by a pneumatic rotary distributor providing four monitoring circuits allowing the individual check of every con rod. Four control lines can be switched any time to every fixture; each two determine which fixture is being checked. The advantage is that with already swiveling A-axis, a check is possible any time, either in the work zone or in the loading position.


CLAMPING SEQUENCE

Clamping sequence and clamping pressure can be freely programmed by NC program.

MINIMUM CHANGE-OVER TIME

The four sided fixture tombstone provides single fixtures for each part type eliminating the requirement of change parts. Thus the effective change-over time is reduced to zero.





UNCOMPRO-MISINGLY PRECISE

All main spindles of the AF 400 are equipped with hydrostatic bearings and direct drives, preventing vibration problems occurring with usual belt drives.

By the NC control, the speed of every spindle can be individually adjusted and the radial positions of the tool cutters can be determined and corrected.

SPINDLE CONFIGURATION

Crank and pin end are machined one after the other by displacing the Y-axis. Thus reactions of the two machining processes are avoided, and the bore pitch can be produced with full flexibility and utmost precision.

Depending on the size of the con rods, up to 3×2 spindles with a pitch of 250 mm for truck con rods or up to 4×2 spindles with a pitch of 200 mm for passenger car con rods are used.



FINE BORING SPINDLES

Excellent quality by highly precise, directly driven fine boring spindles.

TOOL COMPENSATION EQUIPMENT

ALFING has optimized its proven adjusting fork concept with reference to rigidity, ease of maintenance and drive technique. The vibration behavior is considerably improved by the separation of rotary supply and slide unit drive while the low pitch of the ball screw spindle allows compensations in a fractional range of micrometers. Thereby, form bores can be produced with utmost precision. All sub-assemblies of the adjustment drive are characterized by a good accessibility.



Alfing Corporation 44160 Plymouth Oaks Blvd. Plymouth, MI 48170 USA Phone +1 734 414 5884 Fax +1 734 414 5899 ac@alfing-corp.com www.alfing-corp.com